

Standard 22

Anschütz Gyro Compass System



Proven Gyro Compass Technology For More Than 100 Years

Standard 22 Anschütz Gyro Compass System

Standard 22 is the most popular gyro compass in the market – due to its performance and reliability.

Since its market introduction more than 15,000 Standard 22 have been sold. Standard 22 uses sophisticated gyro compass technology based on 100 years of experience. Operational safety was dramatically increased due to a patented data transmission technology that completely replaces the use of slip rings. The new Standard 22 Gyro Compass combines proven technology and long maintenance periods with most advanced features. A secure investment in your ship – for a long time.

Features

In addition to acting as main heading sensor, the Standard 22 Gyro Compass system offers many features that provide additional value and make the day-to-day work easier. The Standard 22 Gyro Compass is equipped with automatic speed / latitude error correction. Speed and latitude data are provided by sensors or entered manually via the operator unit.

By using the «quick settling» mode, the heading information is provided within just one hour after start up.

The integrated heading monitor compares the heading information from up to four different compasses. An alarm is given if a user-defined threshold is exceeded.

In case of a gyro compass system alarm, the system switches automatically to another compass as defined by the user. The central alarm reset function allows a remote acknowledgment of audible alarms meaning that an audible alarm of the Standard 22 can be muted directly at the operator unit or remotely via a central alarm panel.

Your Benefit®

- High accuracy
- Independent transmitting magnetic compass (TMC) path
- Individual speed error correction
- Quick settling reduces the settling time to 1 hour
- Manual and automatic speed / latitude error correction
- Compass monitor and selector with automatic switch-over (configurable)
- · Central alarm reset
- Integration of magnetic compass, satellite compass and external rate-of-turn gyro
- Short installation time and long maintenance periods
- Rate-of-turn gyro with an accuracy acc. to IMO-standards
- IMO approved for standard and high-speed crafts
- Modular product range to meet individual requirements

 from a single gyro compass to the fully redundant gyro compass system
- Integrates seamlessly into your system environment due to a multitude of interfaces and formats





Standard 22 contains an independent transmitting magnetic compass (TMC) path. A failure in the compass system does not affect the processing of the magnetic heading. With this function, various flag state authorities do no longer require an optical bypass for the magnetic compass on board of the vessel resulting in cost savings for the ship yard and the ship owner. The new individual speed error correction function ensures that a failure in a log or GPS receiver only affects the heading of one gyro compass. Thus, subsequent systems such as dynamic positioning systems are able to detect a heading error caused by an incorrect latitude or speed information. Operators can quickly determine the root course of the incorrect heading information. As an option Standard 22 allows to integrate gyro and satellite compasses from 3rd party manufacturers. This is an interesting solution also for retrofits as existing compasses can be integrated into the new Standard 22 gyro compass system.

Standard 22 Gyro Compass

Approved technology


The Standard 22 Gyro Compass is type approved in accordance to the International Maritime Organisation (IMO) standards. In addition the Standard 22 system is approved to the highspeed craft code and as a rate-of-turn sensor with an accuracy according to IMO-standards.

Products

The Standard 22 Gyro Compass is a modular system that was designed to meet the demanding requirements of our customers. The system consists of the gyro compass, an operator unit and a distribution unit. Up to three gyro compasses can be connected to the system. A magnetic compass, a satellite compass and an external rate-of-turn gyro can be integrated as additional sensors. Raytheon Anschütz also offers a fully redundant gyro compass system compliant to DNV NAUT-AW, NAUT-OC, and NAUT-OSV. This system consists of 2 gyro compasses, 2 operator units, 2 distribution units and one change-over unit. No single failure in this system will cause loss of heading information to the connected equipment.

Accessories

- Self aligning steering repeater with source indication
- Self aligning bearing repeater with source indication
- · Digital repeater
- Repeaters can be configured for 180° turned heading output, e.g. for use on double-end ferries
- · Multi display
- Different casings for IP 44 and IP 56
- · Course and rudder angle printer
- Course transducers for retrofit solutions (please refer to Standard 22 compact and retrofit solutions brochure)



Technical Data

Accuracy

 Settle point error
 0.1°secLat., RMS

 Static error
 0.1°secLat., RMS

 Dynamic error
 0.4°secLat., RMS

 (periodic roll and pitch+horizontal acceleration)
 secLat.=1/cosLatitude

Supply voltage 24 V DC (18 – 36 V DC)

Power consumption

80 W to 140 W (start-up) sensor unit 36 W distribution unit 6 W operator unit 7 W per analogue repeater

General data

Permissible ambient temperature Operation Storage

Settling time

Max. rate of follow-up Permissible periodic roll and pitch angle

Signal outputs

- 12x RS 422 individually configurable
- as Course Bus or NMEA
- 1x RS 232C for course printer
- Rate-of-turn ±10 V DC for 30°/min, 100°/min or 300°/min

Alarms

Built-in alarms

Alarm outputs

power failure, gyro failure, system failure potential-free relay contacts, bi-directional central alarm reset

-10° C to +55° C

-25° C to +70° C

1h (< 3°) with «Quick settling»

100 °/s

±45°

17.5 kg

7.5 kg

1.5 kg

without supporting liquid

In accordance with

IMO A.424(XI), A694(17), A.526(13), A.821(19), MSC.97(73), MSC.36(63), EN/IEC 60945, EN/ISO 8728, ISO 16328, EN/IEC 62288, EN/IEC 61162

Weight

Master compass Distribution unit Operator unit

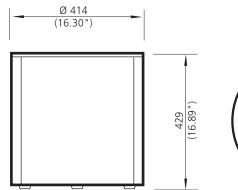
Type of enclosure acc. to IEC/EN 60529Gyro compassIP 23

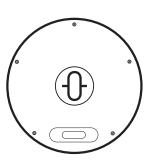
Operator unitIP 23Distribution unitIP 22

Subject to change due to technical developments without notice.

All rights reserved • If not otherwise stated, all trademarks including Anschütz and 🚇 are registered by Raytheon Anschütz GmbH Printed in Germany • RAN 801.90 e / L&S 0115

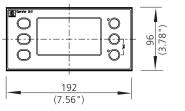
Standard 22 Gyro Compass

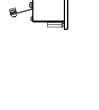




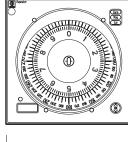
Top view


Operator unit

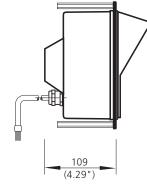




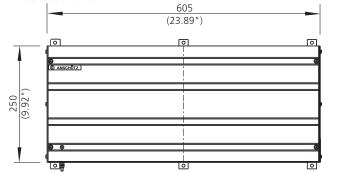
Steering repeater compass







Distribution unit





154

Raytheon Anschütz GmbH Headquarters D-24100 Kiel, Germany Tel +49(0)431-3019-0 Fax +49(0)431-3019-291 Email sales-commercial@raykiel.c www.raytheon-anschuetz.com